

# 1500+ US Consumers Balanced to Census

ookeintel.com

April 2022



#### - COFFEE VOLUME 19

Audience: 1,500 US Consumers Balanced To Census

## **CHECK BREAKDOWN: COFFEE**

# **COFFEE CONSUMPTION**

Coffee consumption has held flat sequentially.

## **ICED VS. HOT COFFEE**

Hot coffee still leads other coffee type categories, but iced coffee did show a slight uptick in this most recent volume.

## **SBUX AND DNKN**

Consumer preferences have held fairly steady over time when it comes to chains (like SBUX and DNKN) vs. local coffee shops.

COFFEE US

#### **BESPOKE MARKET INTELLIGENCE**

Coffee

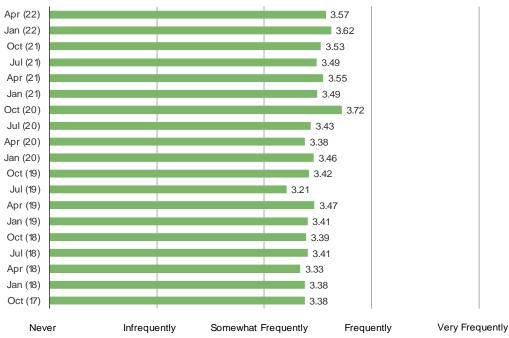
## www.bespokeintel.com

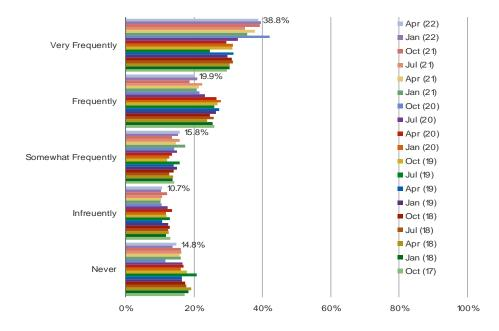
Audience: 1,500 US Consumers Date: April 2022

# **US DATA**

#### HOW OFTEN DO YOU DRINK COFFEE?

#### Posed to all respondents.



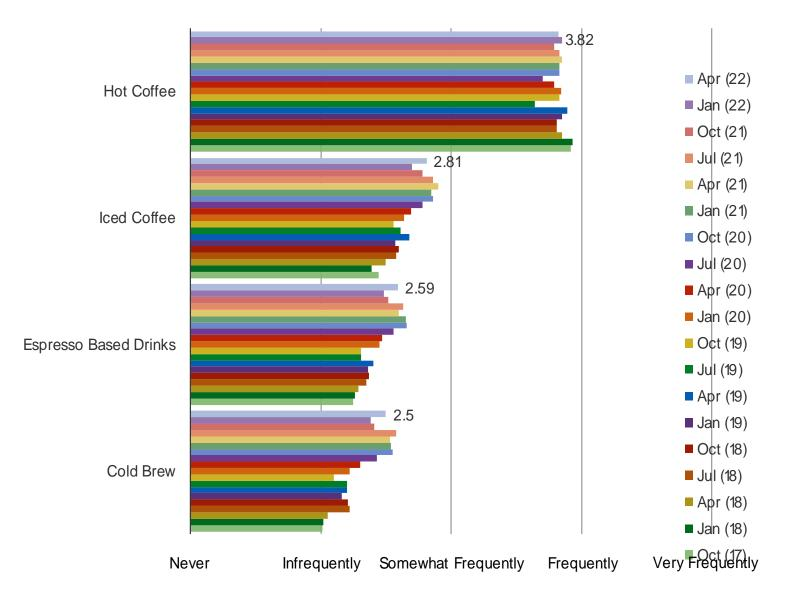


Coffee

Audience: 1,500 US Consumers Date: April 2022

# US DATA

#### HOW OFTEN DO YOU DRINK THE FOLLOWING?



BESPOKE MARKET INTELLIGENCE

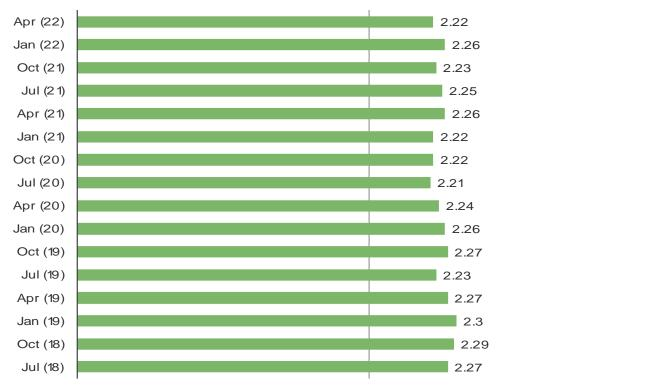
Coffee

#### Audience: 1,500 US Consumers Date: April 2022

# US DATA

#### WHERE DO YOU PREFER TO GET COFFEE?

Posed to respondents who drink coffee at least infrequently.



Local Coffee Shops

Same

Chains (like Starbucks, Dunkin Donuts, McDonald's, etc)

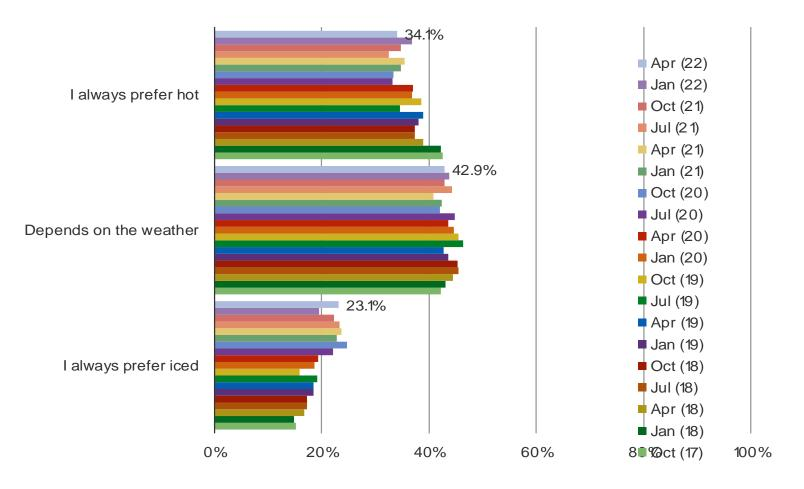
BESPOKE MARKET INTELLIGENCE

Coffee

Audience: 1,500 US Consumers Date: April 2022

# US DATA

#### DO YOU PREFER ICED OR HOT COFFEE TYPE OF DRINKS?



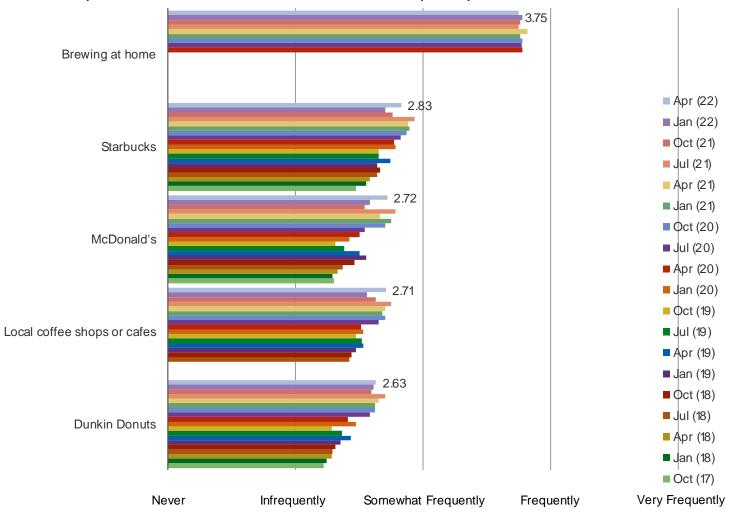
BESPOKE MARKET INTELLIGENCE

Coffee

Audience: 1,500 US Consumers Date: April 2022

# US DATA

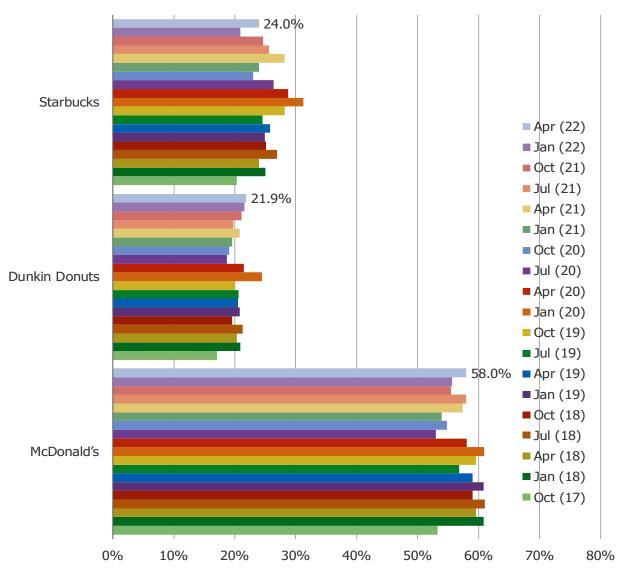
#### HOW OFTEN DO YOU DRINK COFFEE OR ESPRESSO DRINKS FROM ...



#### Coffee

# US DATA

# DO YOU REGULARLY OR OCCASIONALLY USE THE FOLLOWING FOR EITHER DINING OUT OR ORDERING TAKEOUT? % YES

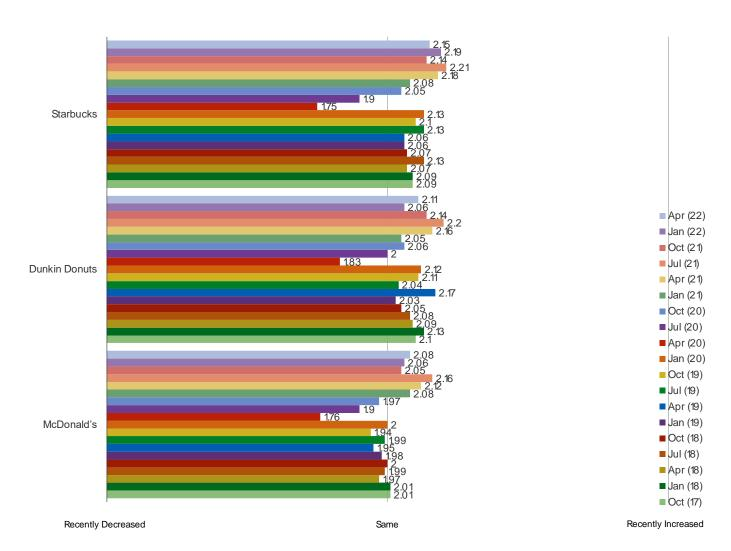


Audience: 1,500 US Consumers Date: April 2022

# **US DATA**

#### HAVE YOU CHANGED HOW OFTEN YOU TAKEOUT OR DINE HERE?

Posed to respondents who use the following regularly or occasionally.



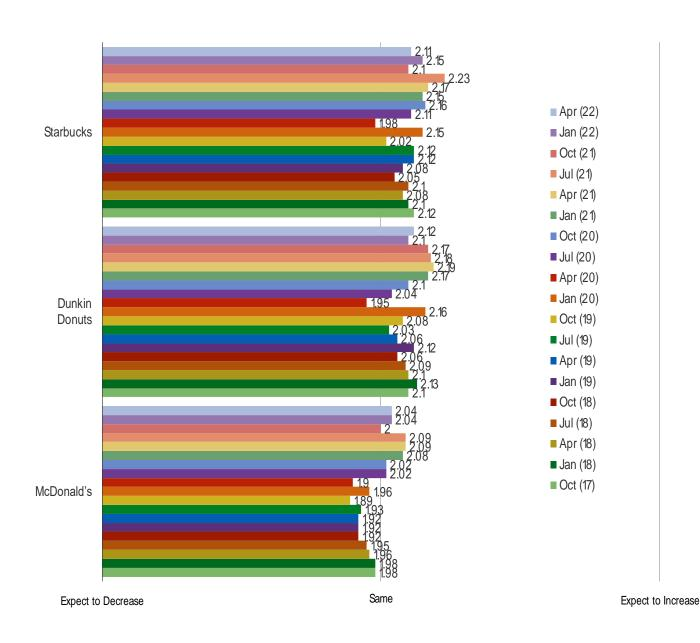
### www.bespokeintel.com

Audience: 1,500 US Consumers Date: April 2022

# **US DATA**

#### GOING FORWARD, DO YOU EXPECT TO CHANGE HOW OFTEN YOU TAKEOUT OR DINE HERE?

Posed to respondents who use the following regularly or occasionally.

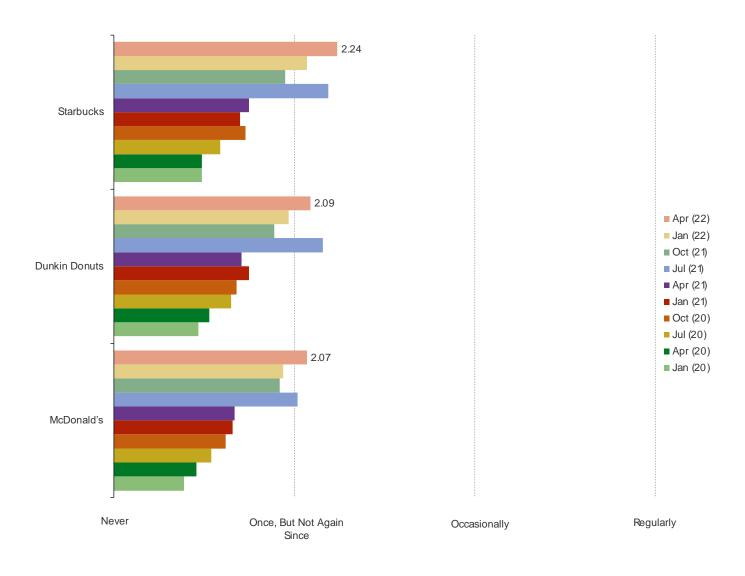


Audience: 1,500 US Consumers Date: April 2022

# US DATA

HOW OFTEN DO YOU ORDER FROM HERE FOR DELIVERY THROUGH THIRD PARTY FOOD DELIVERY APPS, LIKE UBER EATS, DOOR DASH, GRUBHUB, POSTMATES, ETC?

Posed to respondents who use the following regularly or occasionally.

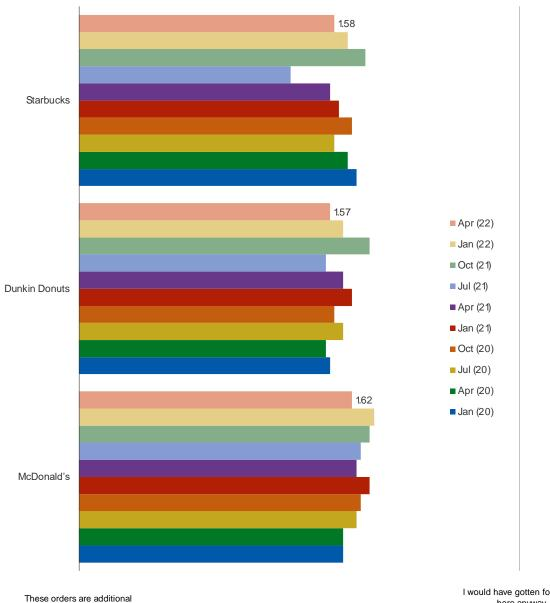


Audience: 1,500 US Consumers Date: April 2022

# **US DATA**

#### WHEN YOU ORDER FROM THIS RESTAURANT THROUGH THIRD PARTY FOOD DELIVERY APPS, ARE THEY ORDERS YOU WOULD HAVE GOTTEN ANYWAY OR ARE THEY ADDITIONAL?

Posed to customers of the following who order it from third party food delivery apps regularly or occasionally.



I would have gotten food from here anyway