

Bespoke Survey Research

April 2024

Temu

Volume 6 | Quarterly Survey 1,000+ US Consumers Balanced To Census Tickers Covered: PDD, AMZN, WISH, ETSY, W, EBAY, WMT, TGT, etc.

Key Takeaways:

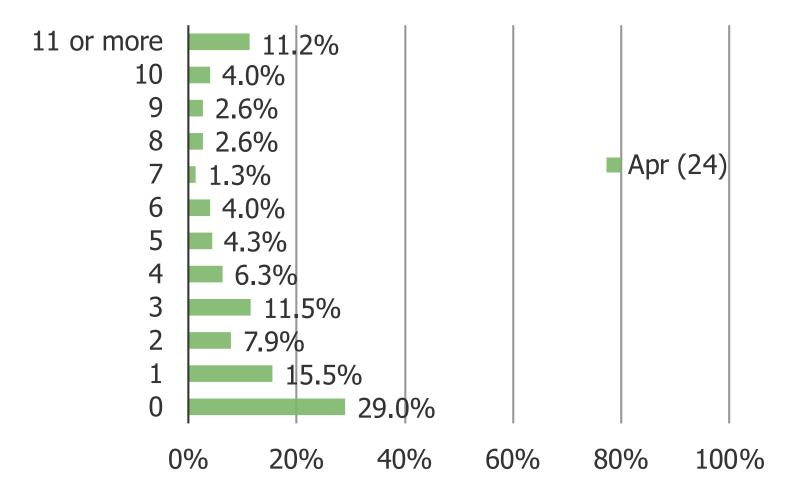
Those who use both Amazon and Temu believe that Amazon has better delivery speeds by a wide margin.
Those who use both Amazon and Temu believe that Temu has better prices.
Consumers continue to express concerns around the quality of products found on Temu. Most think that Amazon does a better job on the quality front.
Consumers are more evenly split on Amazon and Temu when it comes to which retailer is more fun to shop.
Awareness of Temu has been more flat of late after a period of steady increases.
The share who use Temu regularly and occasionally has also dropped a bit q/q.
NPS focusing on those who shop Temu regularly remains strong at \sim 67.
Overall NPS for those who have ever shopped Temu however continues to decline.
Consumer opinions of Temu have steadily dropped when it comes to a number of aspects/dimensions we ask about including pricing of products, product selection, the website, the mobile app, and shipping speed. It is worth noting that with a disruptive platform gaining more and more users that earlier adopters are typically more enthusiastic about the platform than later adopters.

Temu

NEW QUESTIONS

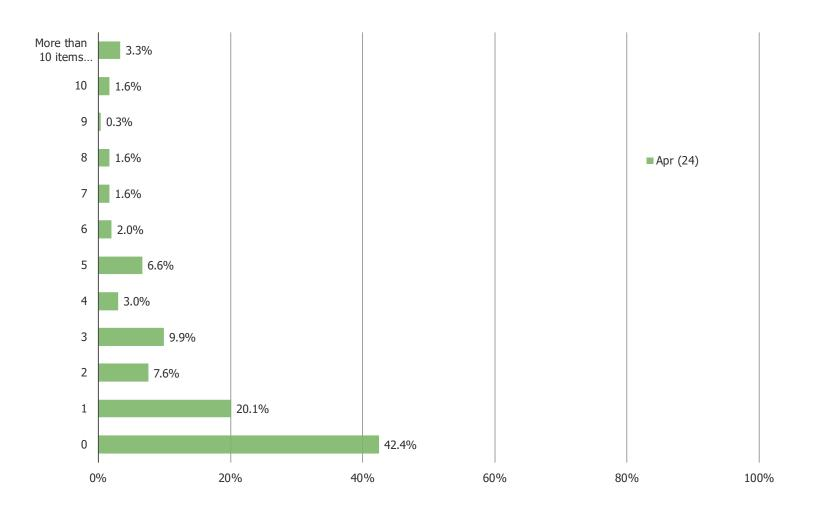
HOW MANY ITEMS HAVE YOU PURCHASED THROUGH TEMU IN THE LAST THREE MONTHS?

Posed to all respondents who have shopped Temu (N = 306).

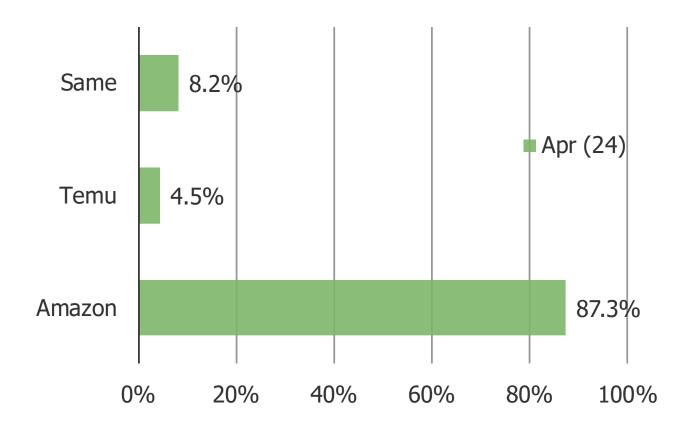


ON AVERAGE, HOW MANY ITEMS DO YOU BUY ON TEMU PER MONTH?

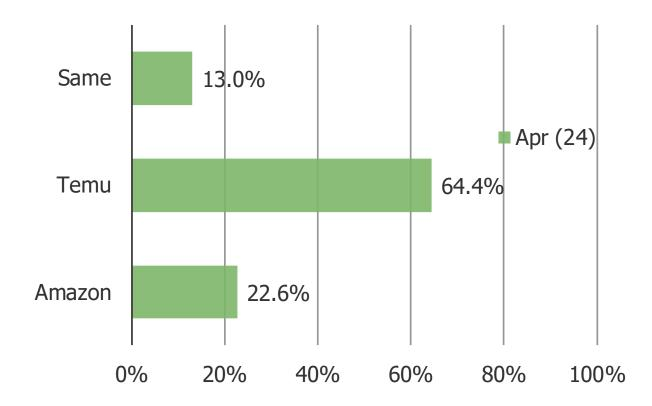
Posed to all respondents who have shopped Temu (N = 306).



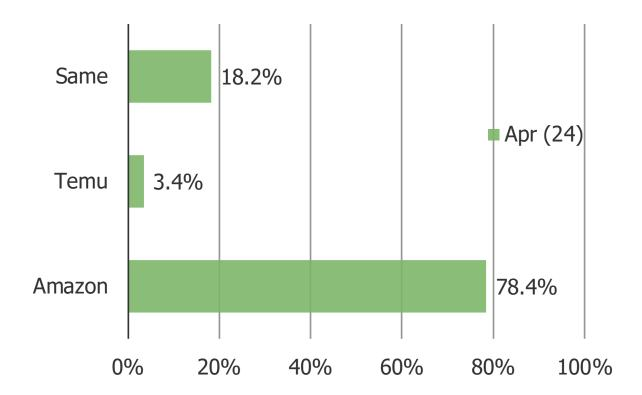
YOU MENTIONED EARLIER THAT YOU HAVE USED BOTH AMAZON AND TEMU...WHICH DO YOU THINK HAS BETTER DELIVERY SPEEDS?



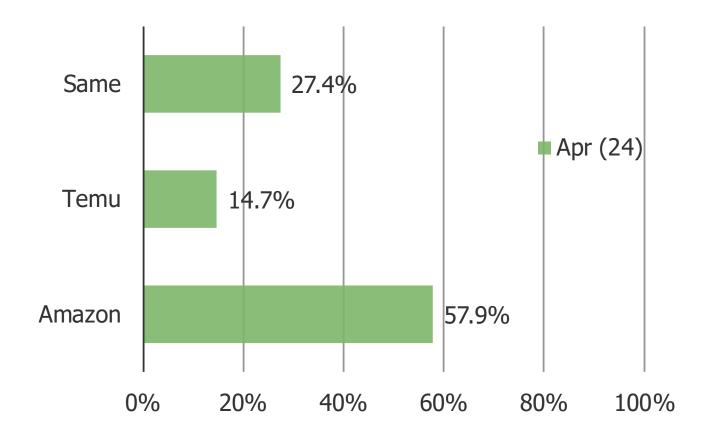
YOU MENTIONED EARLIER THAT YOU HAVE USED BOTH AMAZON AND TEMU...WHICH DO YOU THINK HAS BETTER PRICES?



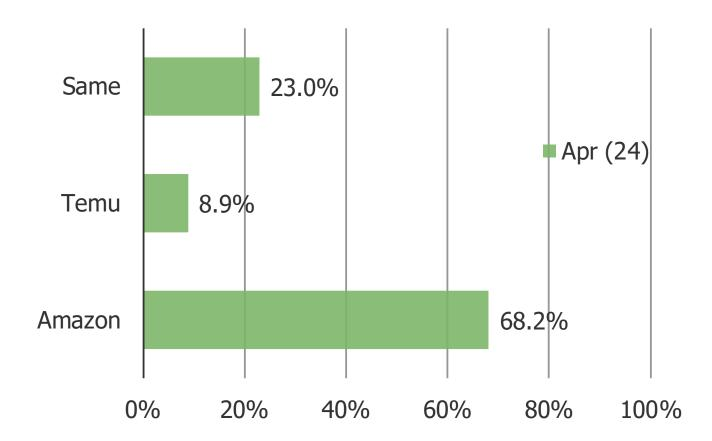
YOU MENTIONED EARLIER THAT YOU HAVE USED BOTH AMAZON AND TEMU...WHICH DO YOU THINK HAS BETTER QUALITY PRODUCTS?



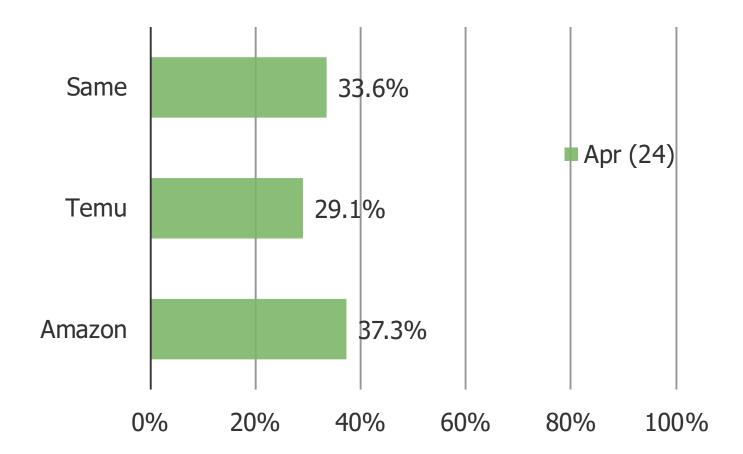
YOU MENTIONED EARLIER THAT YOU HAVE USED BOTH AMAZON AND TEMU...WHICH DO YOU THINK HAS BETTER SELECTION?



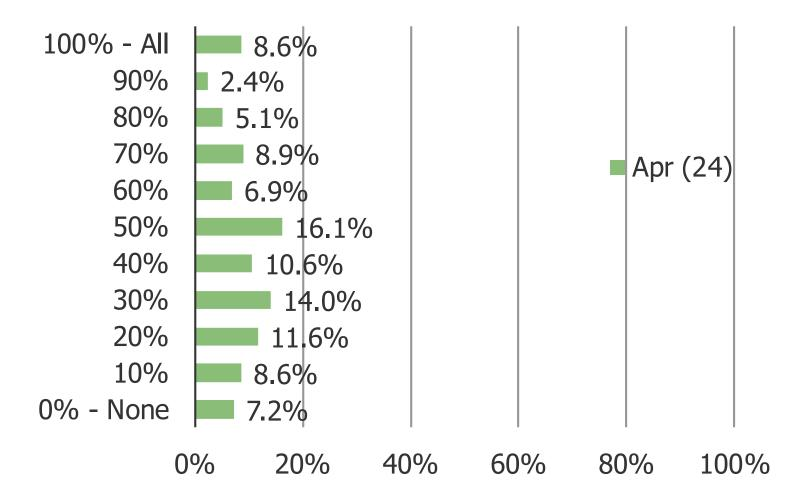
YOU MENTIONED EARLIER THAT YOU HAVE USED BOTH AMAZON AND TEMU...WHICH DO YOU THINK IS BETTER FOR RETURNS?



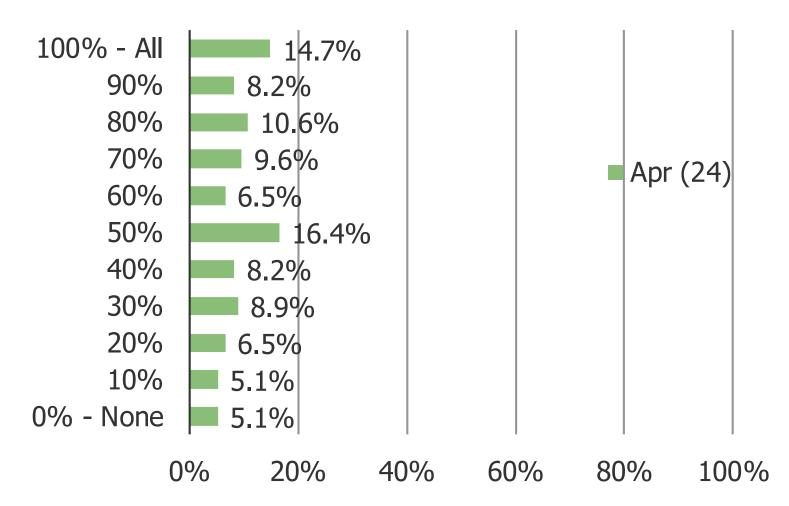
YOU MENTIONED EARLIER THAT YOU HAVE USED BOTH AMAZON AND TEMU...WHICH DO YOU THINK IS MORE FUN TO SHOP?



WHAT PERCENTAGE OF ITEMS THAT YOU WOULD TYPICALLY BUY ON AMAZON DO YOU THINK YOU COULD ALSO FIND ON TEMU?



WHAT PERCENTAGE OF ITEMS THAT YOU WOULD TYPICALLY BUY ON TEMU DO YOU THINK YOU COULD ALSO FIND ON AMAZON?



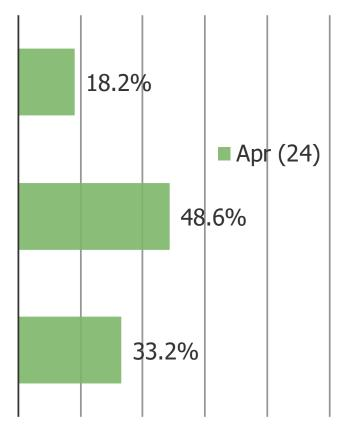
WHICH OF THE FOLLOWING BEST DESCRIBES YOU?

Posed to all respondents who have used both Amazon and Temu (N = 294).

There is a significant amount of overlap between the types of products I buy on Amazon and Temu

There is a small amount of overlap between the types of products I buy on Amazon and Temu

There is no overlap between the types of products I buy on Amazon and Temu



0% 20% 40% 60% 80% 100%

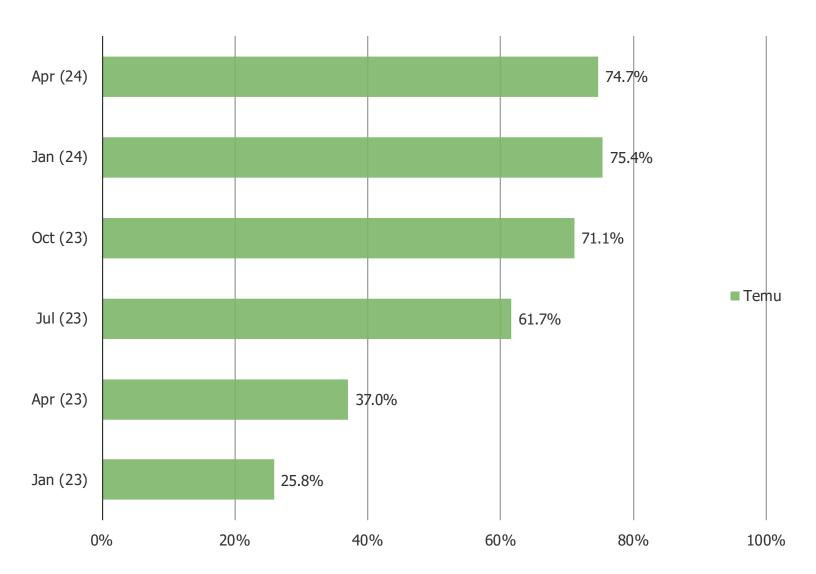
www.	hechol	keinte	I COM
V V V V V V .			I. COIII

BESPOKE	MARKET	INTELLIGENCE
Tomu		

TEMU ENGAGEMENT AND SENTIMENT

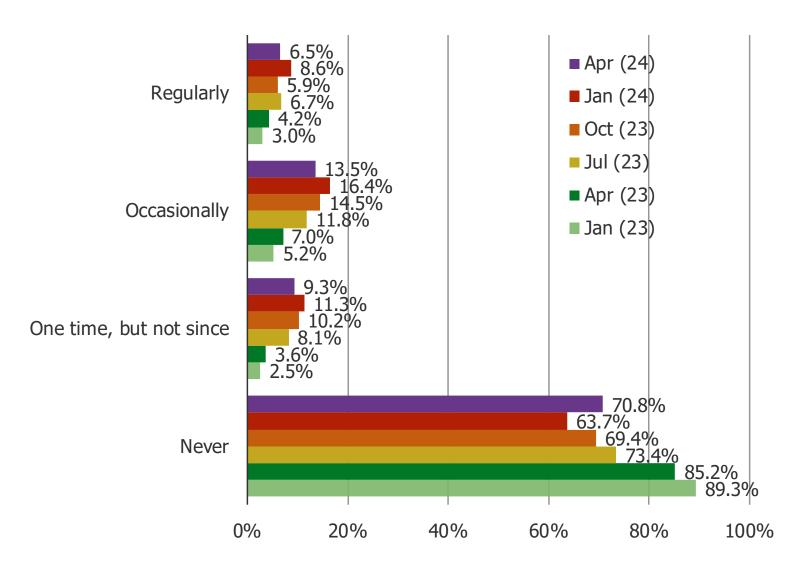
% AWARE OF TEMU

Posed to all respondents



WHICH OF THE FOLLOWING BEST DESCRIBES HOW OFTEN YOU PURCHASE ITEMS THROUGH TEMU?

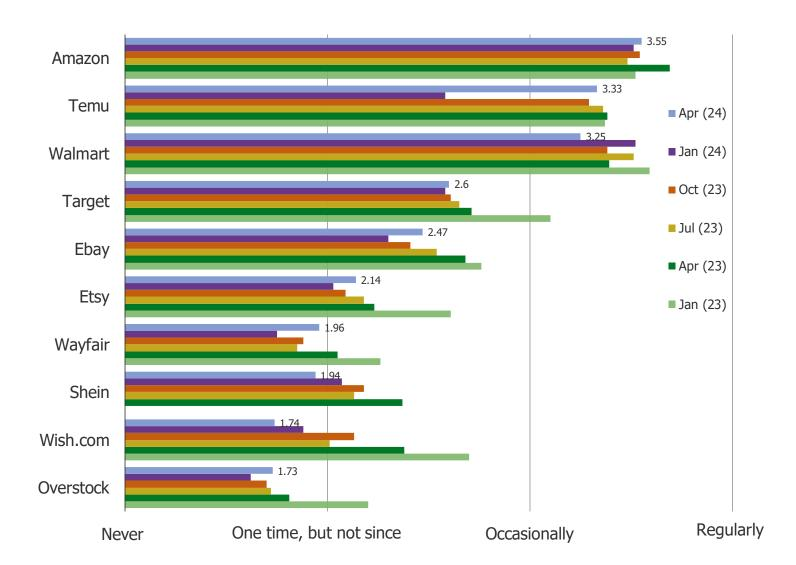
Posed to all respondents



Temu | April 2024

WHICH OF THE FOLLOWING BEST DESCRIBES HOW OFTEN YOU PURCHASE ITEMS THROUGH THE FOLLOWING PLATFORMS?

Posed to respondents who said they shop Temu Regularly or Occasionally ($N = \sim 200$ per wave, less in the earlier waves)

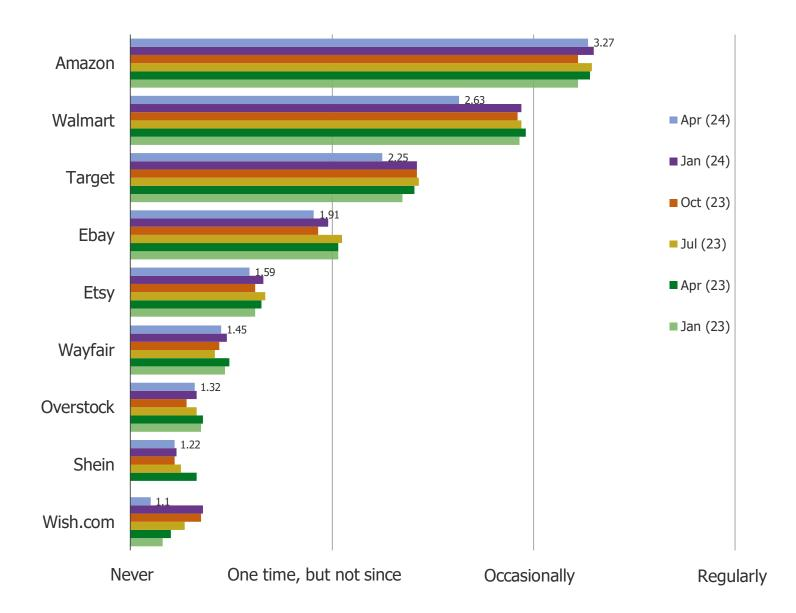


BESPOKE Surveys

Temu | April 2024

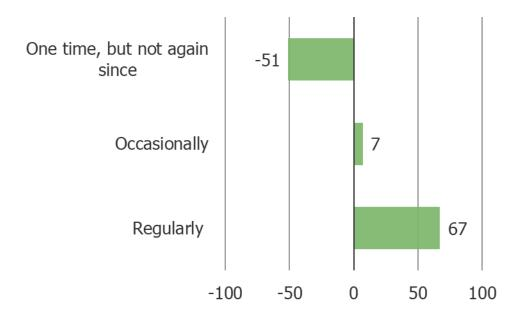
WHICH OF THE FOLLOWING BEST DESCRIBES HOW OFTEN YOU PURCHASE ITEMS THROUGH THE FOLLOWING PLATFORMS?

Posed to respondents who said they have never shopped Temu ($N = \sim 600$ per wave, less in the earlier waves)

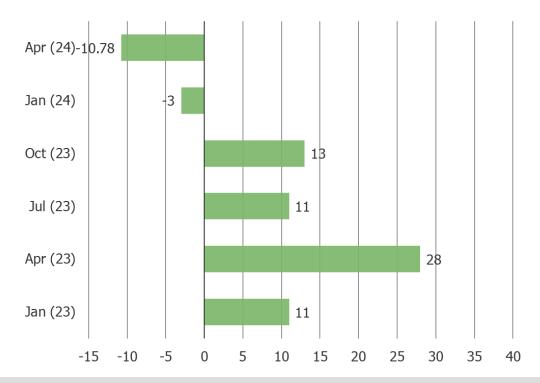


HOW LIKELY IS IT THAT YOU WOULD RECOMMEND TEMU TO A FRIEND OR COLLEAGUE?

Posed to all respondents who have shopped Temu (combining all historical waves to achieve a larger N size on cross-tabs by frequency)



All who have shopped Temu (ever), wave by wave.



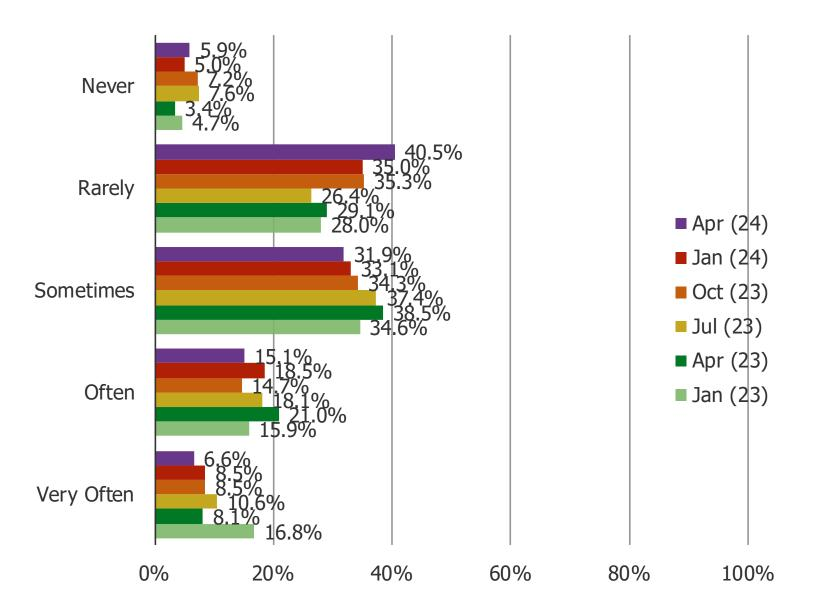
WHAT IS THE LAST TYPE OF ITEM/PRODUCT YOU BOUGHT FROM TEMU?

Posed to all respondents who have shopped Temu (N = 306)



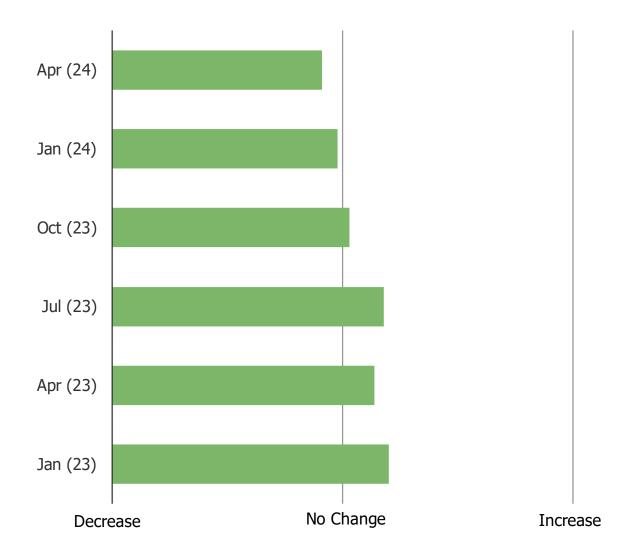
HOW OFTEN DO YOU BUY PRODUCTS ON TEMU?

Posed to all respondents who have shopped Temu (N = 306)



DO YOU EXPECT TO INCREASE OR DECREASE YOUR USAGE OF TEMU GOING FORWARD?

Posed to all respondents who have shopped Temu (N = 306)



Reasons cited for decreasing:

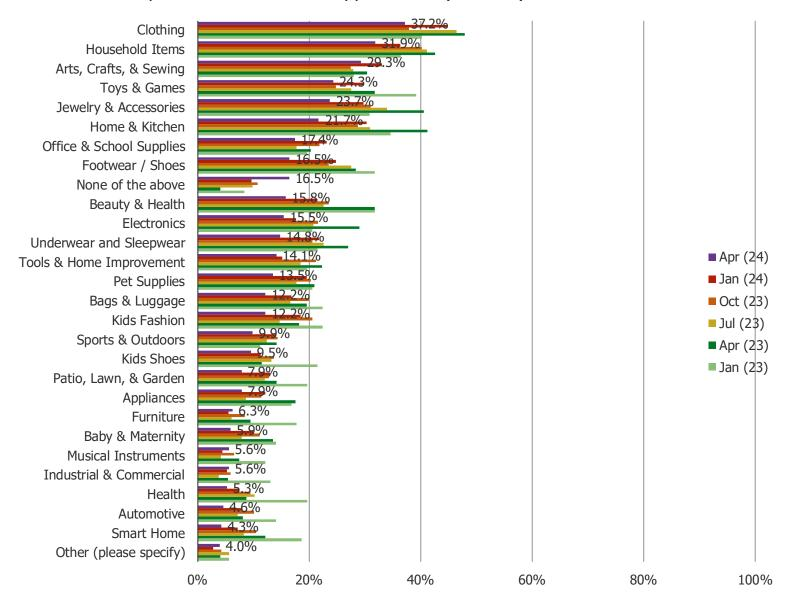
- -Poor quality
- -Made in China
- -Slow shipping
- -Cutting back spending in general

Reasons cited for increasing:

- -Great prices / value
- -It's fun and easy

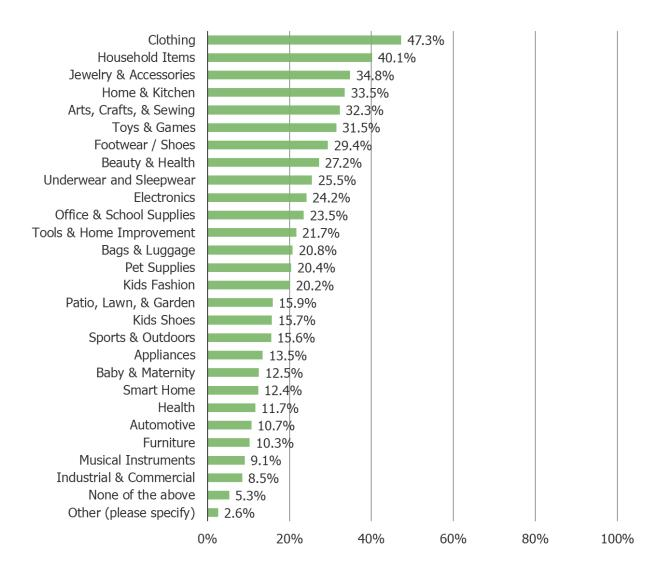
WHICH TYPES OF PRODUCTS DO YOU FEEL TEMU IS BEST FOR? SELECT ALL THAT APPLY

Posed to all respondents who have shopped Temu (N = 306)



WHICH TYPES OF PRODUCTS DO YOU FEEL TEMU IS BEST FOR? SELECT ALL THAT APPLY

Posed to respondents who said they shop Temu regularly/occasionally (N = 1221)

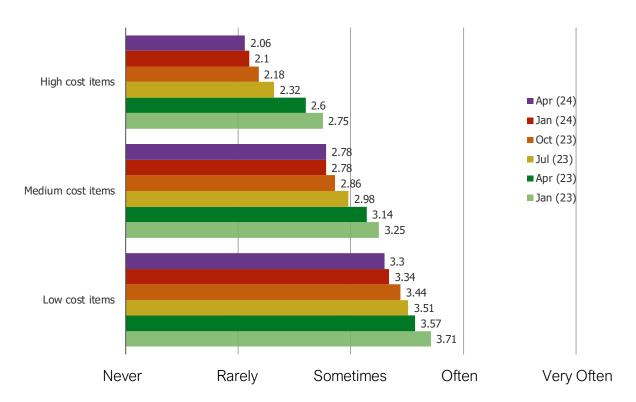


^{*}Combining all responses from all waves to date (2023+2024 ytd) to increase N size for the most frequent Temu customers...

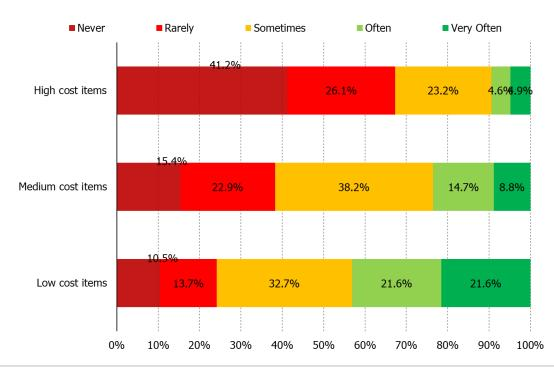
Temu | April 2024

HOW OFTEN WILL YOU USE TEMU FOR THE FOLLOWING TYPES OF PURCHASES GOING FORWARD?

Posed to all respondents who have shopped Temu (N = 306)



April 2024 Breakout



THINKING ABOUT TEMU...WHAT DO YOU LIKE MOST ABOUT IT?

Posed to all respondents who have shopped Temu (N = 306)



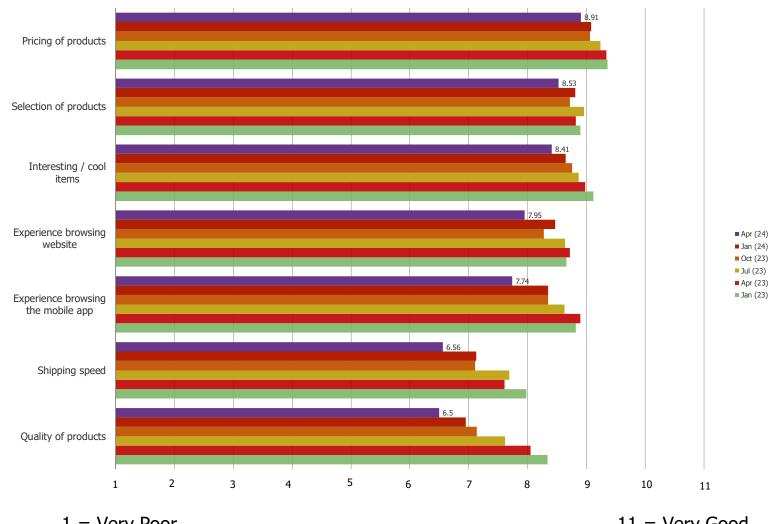
THINKING ABOUT TEMU...WHAT COULD TEMU DO BETTER?

Posed to all respondents who have shopped Temu (N = 306)



WHAT IS YOUR OPINION OF TEMU WHEN IT COMES TO...

Posed to all respondents who have shopped Temu at least one time.

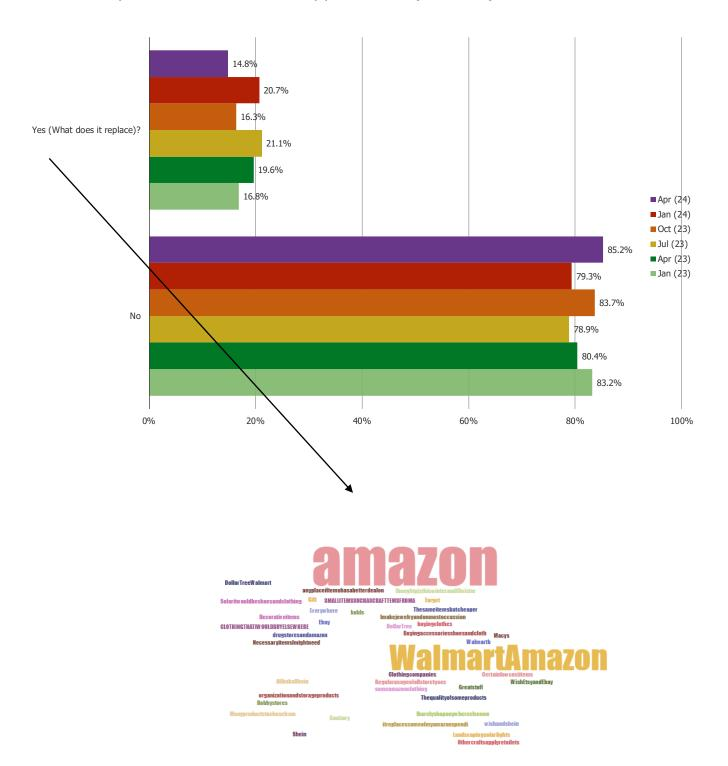


BESFORE WARRET INTELLIGENCE	www.pespokellitel.com
Temu	
WHO MIGHT TEMU AND SHEIN BE DISE	RUPTING?

Temu | April 2024

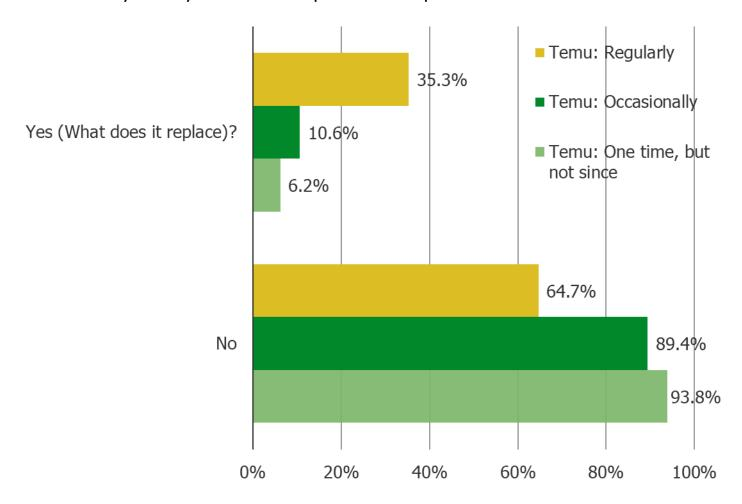
DO YOU FEEL YOUR SHOPPING ON TEMU REPLACES ANY OF YOUR SPENDING THAT WOULD TYPICALLY GO TO OTHER WEBSITES, APPS, OR STORES?

Posed to all respondents who have shopped Temu (N = 306)



DO YOU FEEL YOUR SHOPPING ON TEMU REPLACES ANY OF YOUR SPENDING THAT WOULD TYPICALLY GO TO OTHER WEBSITES, APPS, OR STORES?

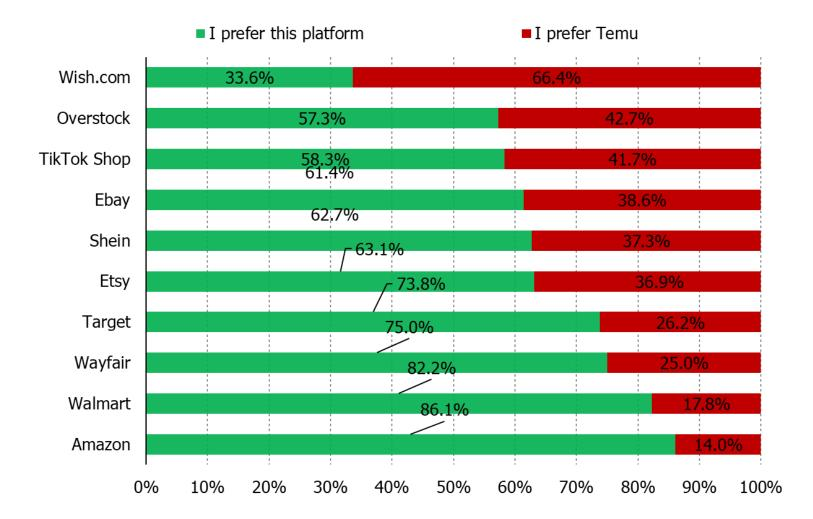
Cross-Tab Analysis – by how often respondents shop Temu.



Ie, 35.3% of those who shop Temu regularly said that it replaces spending that would typically go to other websites, apps, or stores.

HOW DO THE FOLLOWING COMPARE TO TEMU?

Posed to all respondents who have shopped Temu AND also shop the following.

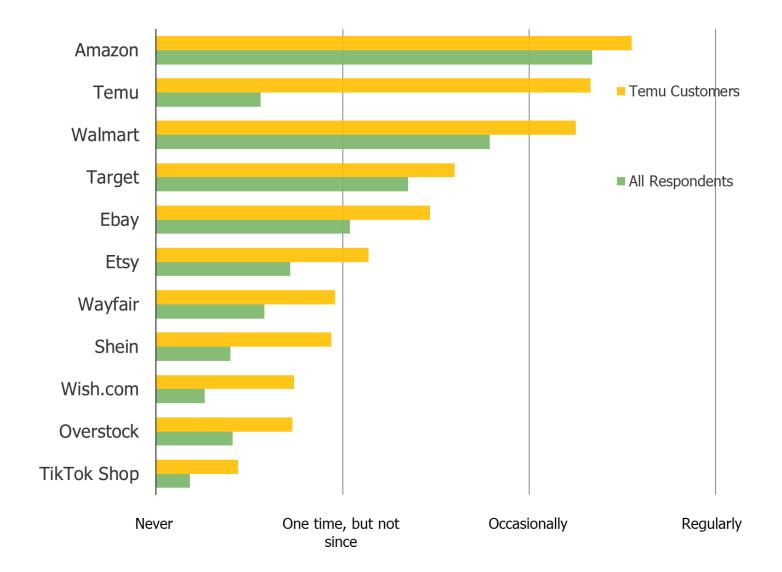


	N=
Amazon	294
Walmart	270
Wayfair	148
Target	225
Etsy	168
Shein	134
Ebay	215
TikTok Shop	60
Overstock	117
Wish.com	113

Temu | April 2024

WHICH OF THE FOLLOWING DESCRIBES HOW OFTEN YOU PURCHASE ITEMS THROUGH EACH OF THE FOLLOWING WEBSITES/APPS?

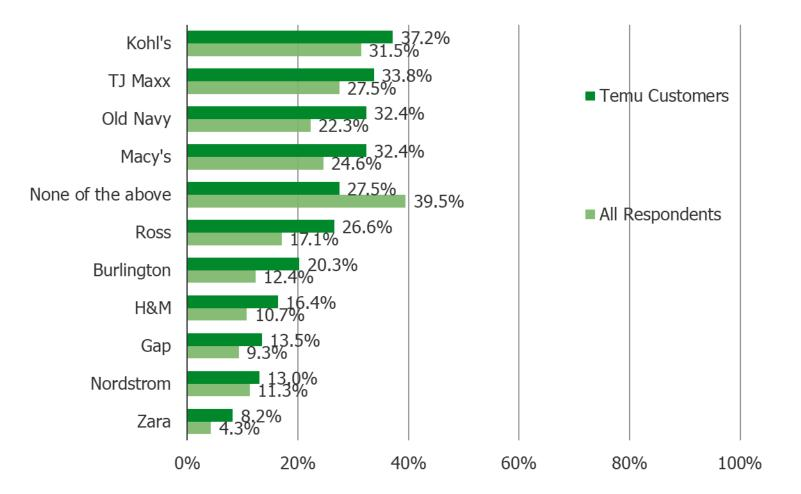
Posed to all respondents vs. respondents who are regular Temu customers. (N= 209)



Temu | April 2024

WHICH OF THE FOLLOWING WOULD YOU CONSIDER YOURSELF A CUSTOMER OF? IE- YOU REGULARLY OR OCCASIONALLY SHOP HERE. SELECT ALL THAT APPLY

Posed to all respondents vs. respondents who are regular Temu customers. (N= 209)



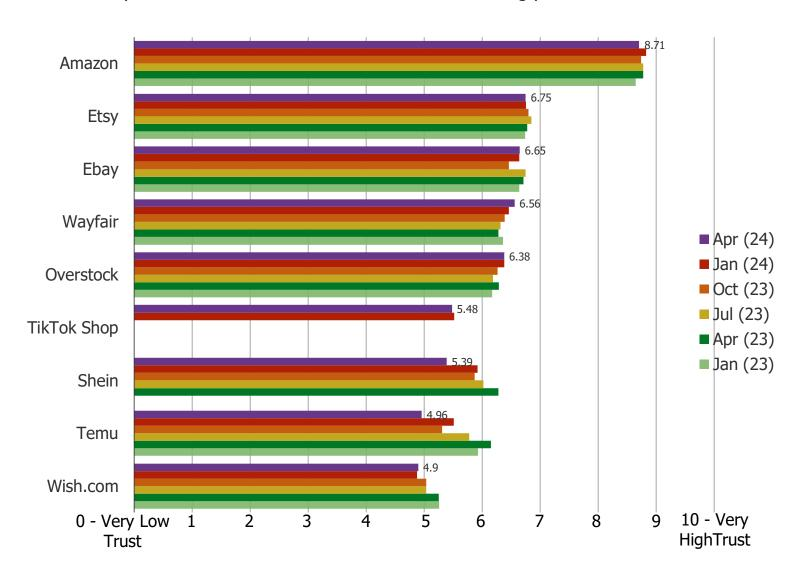
١	٨/	۱۸/	۱۸	,	h	es	n		k	$oldsymbol{eta}$ i	n	t	۵	П	\cap	n	n	١
١	/V	vv	V١	<i>.</i>	U	C 3	U	U	Λ		ш	L	ᆫ		U			ı

BESPOKE MARKET INTELLIGENCE
Temu

COMPETITIVE DYNAMICS

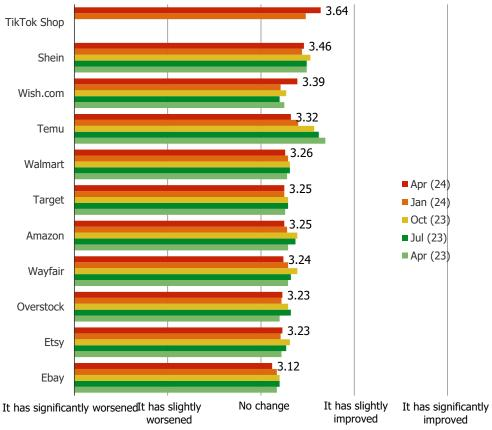
HOW MUCH TRUST DO YOU HAVE IN THE FOLLOWING?

Posed to respondents who are aware of each of the following platforms:

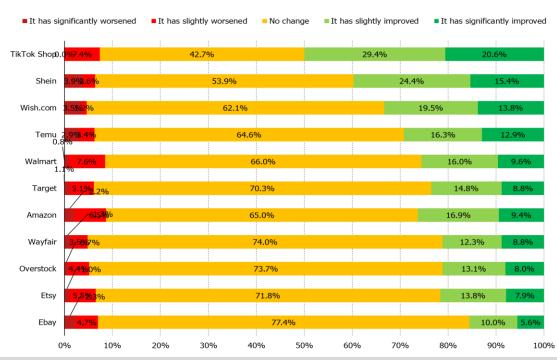


HAVE YOU NOTICED ANY CHANGES TO HOW GOOD THE SALES / PROMOTIONAL OFFERS ARE ON THESE PLATFORMS RECENTLY?

Posed to respondents who are aware of each of the following platforms:

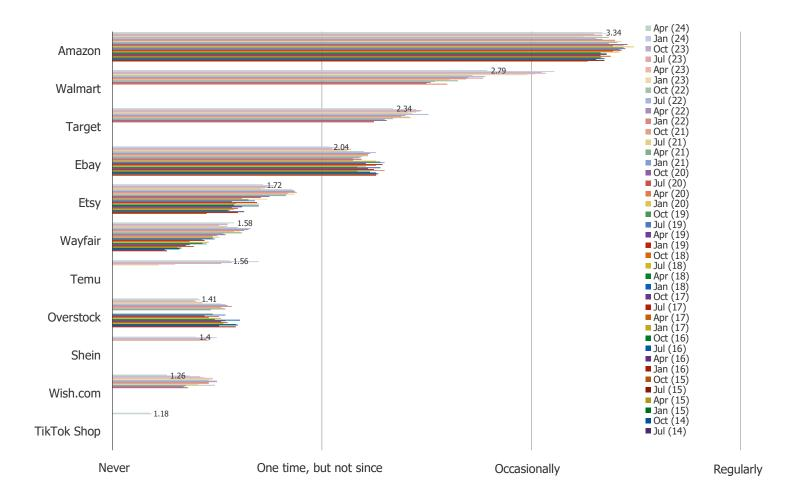


April 2024 Breakout



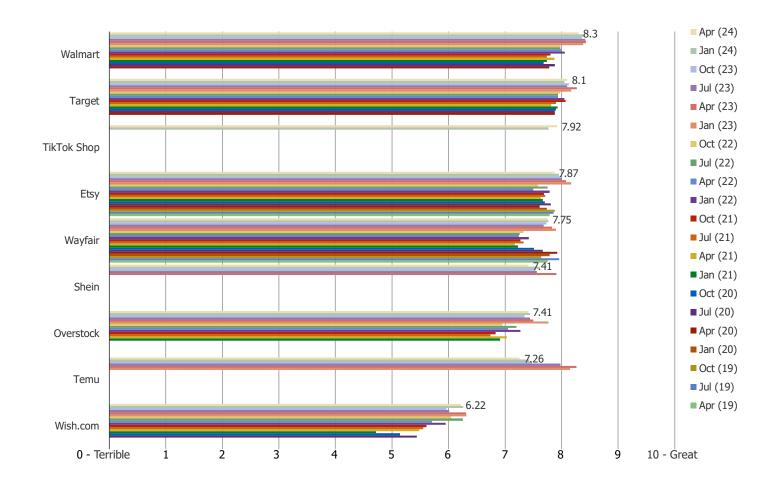
WHICH OF THE FOLLOWING BEST DESCRIBES HOW OFTEN YOU PURCHASE ITEMS THROUGH EACH OF THE FOLLOWING WEBSITES/APPS?

Posed to all respondents



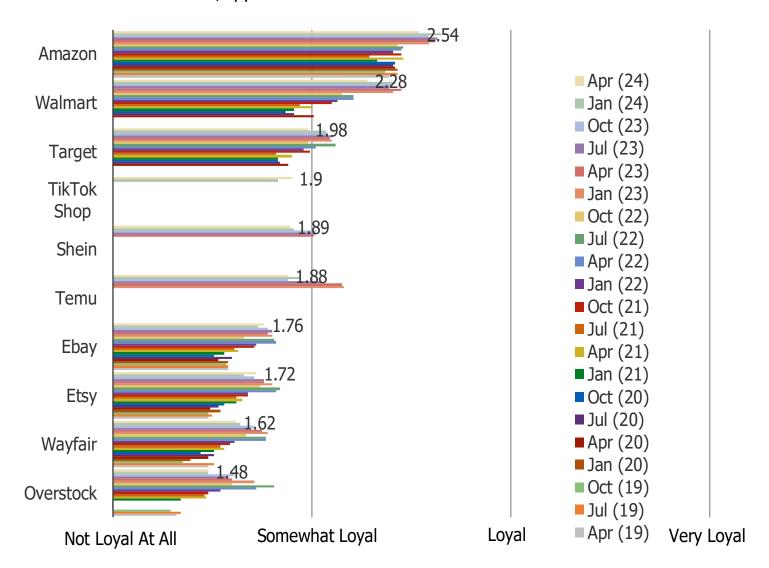
HOW DO YOU FIND THE SHIPPING EXPERIENCE WITH THIS APP/SITE?

Posed to users of each site/app



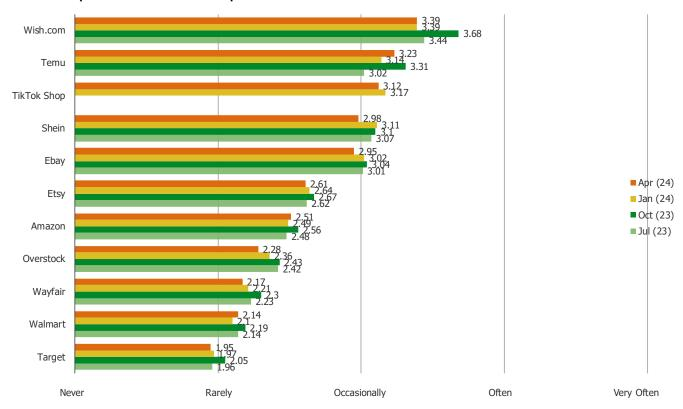
PLEASE RATE HOW LOYAL YOU ARE TO THIS APP/SITE FOR THE TYPES OF ITEMS YOU BUY FROM THEM:

Posed to users of each site/app

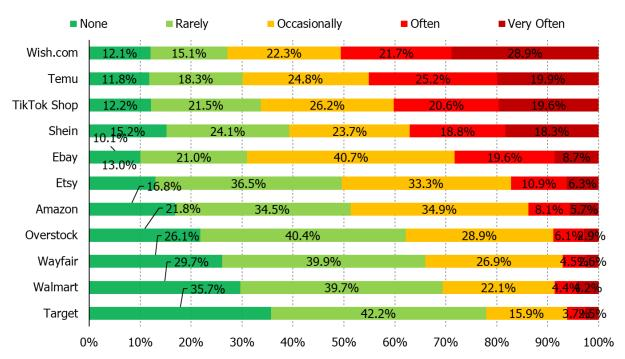


HOW OFTEN DO YOU THINK THERE ARE COUNTERFEIT / FAKE ITEMS BEING SOLD ON THIS PLATFORM?

Posed to all respondents who shop the below.

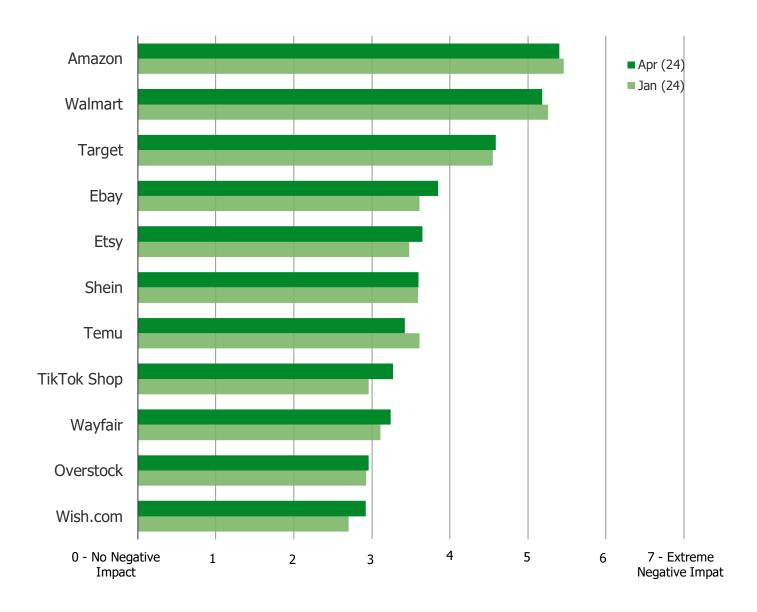


April 2024 Breakout



WOULD IT IMPACT YOUR LIFE IF THE FOLLOWING WENT OUT OF EXISTENCE TODAY?

Posed to all respondents who have shopped each of the following at least once...

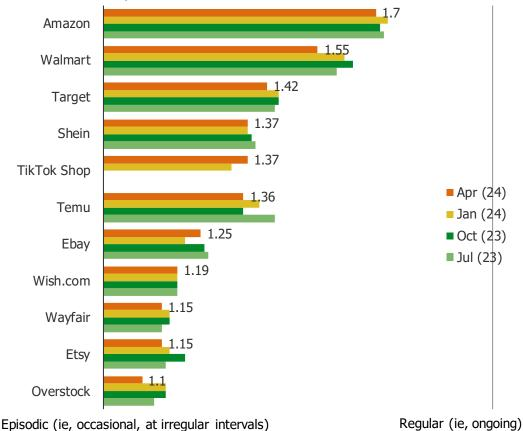


BESPOKE Surveys

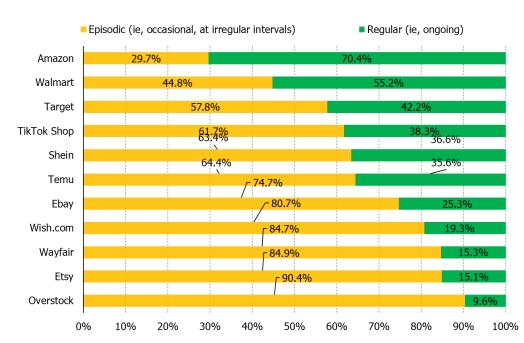
Temu | April 2024

WOULD YOU DESCRIBE YOUR USAGE OF THIS PLATFORM AS REGULAR (IE, ONGOING) OR EPISODIC (OCCASIONAL, AT IRREGULAR INTERVALS)

Posed to all respondents who shop the below.



April 2024 Breakout



YOU MENTIONED YOUR SHOPPING OF THIS PLATFORM IS MORE EPISODIC (IE, OCCASIONAL, AT IRREGULAR INTERVALS). CAN YOU GIVE US AN EXAMPLE OF AN OCCASION OR NEED THAT WOULD PROMPT YOU TO SHOP THIS PLATFORM?

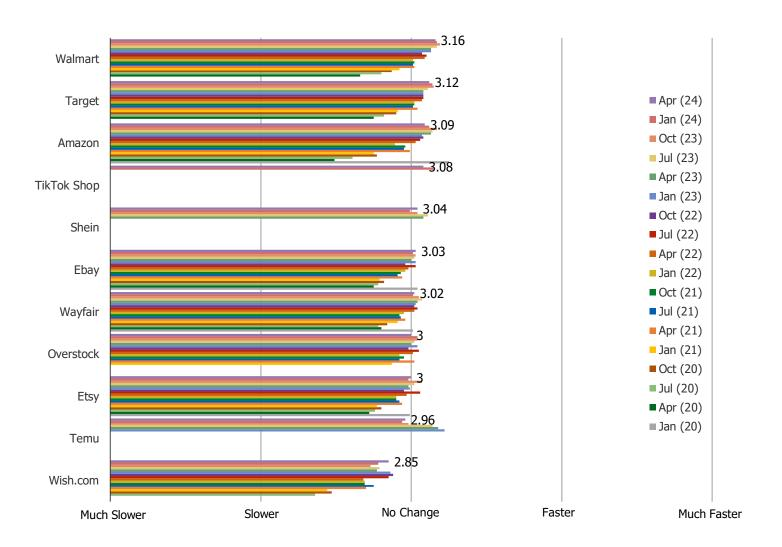
Posed to all respondents who shop the below and their use is more episodic than regular.

Temu



HAVE YOU NOTICED ANY CHANGES IN AVAILABLE SHIPPING TIMES WHEN USING THIS PLATFORM RECENTLY?

Posed to users of each site/app.



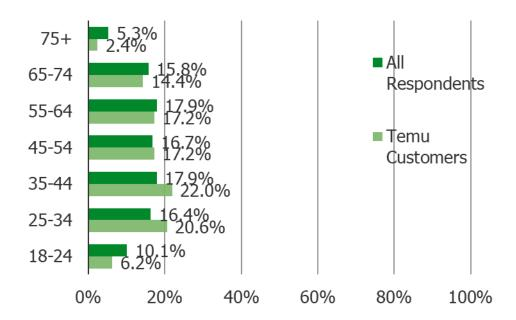
www.l	nacho	Vainta	com
VV VV VV - I		NEII ILE	LUIII

BESPOKE	MARKET	INTELLIGENCE
Tomu		

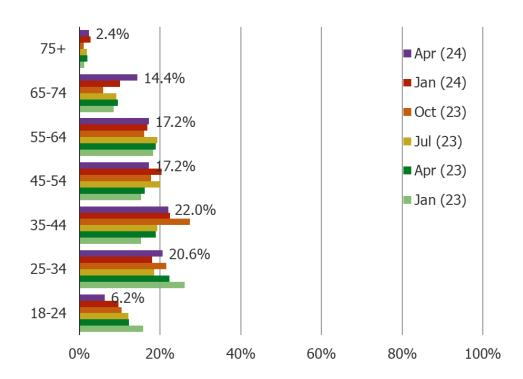
TEMU CUSTOMER DEMOGRAPHICS

TEMU CUSTOMERS - AGE

All respondents vs. respondents who shop Temu regularly or occasionally. (N= 209)

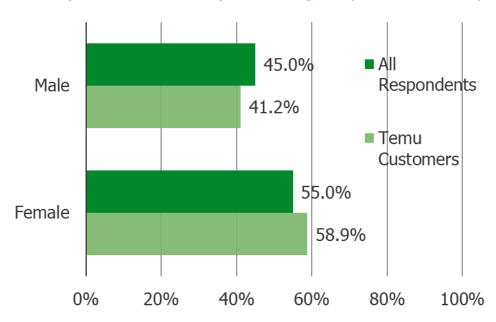


Time series (Regular or occasional Temu Customers)

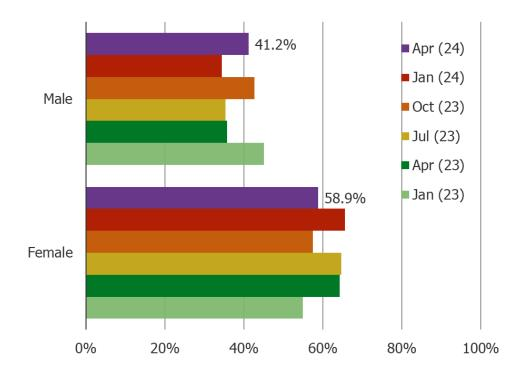


TEMU CUSTOMERS - GENDER

All respondents vs. respondents who shop Temu regularly or occasionally. (N= 209)

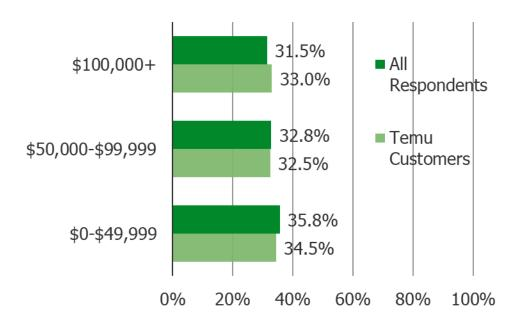


Time series (Regular or occasional Temu Customers)

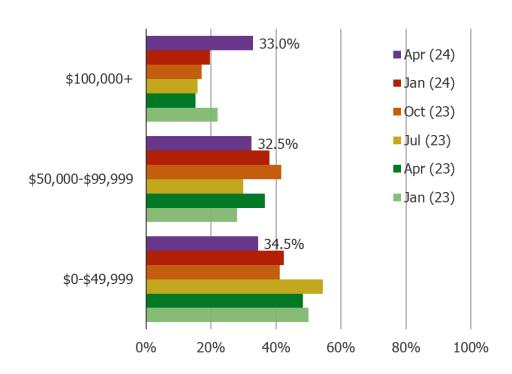


TEMU CUSTOMERS - INCOME

All respondents vs. respondents who shop Temu regularly or occasionally. (N= 209)



Time series (Regular or occasional Temu Customers)

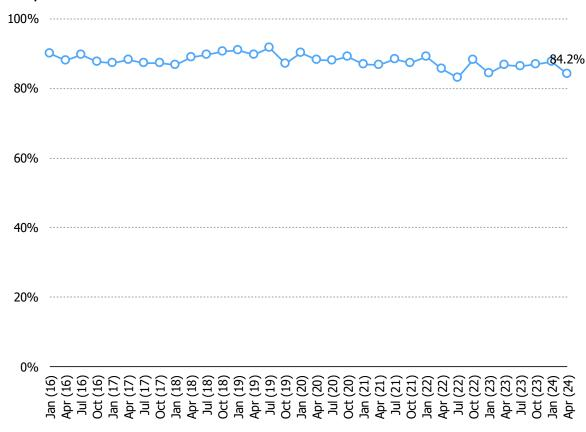


Temu

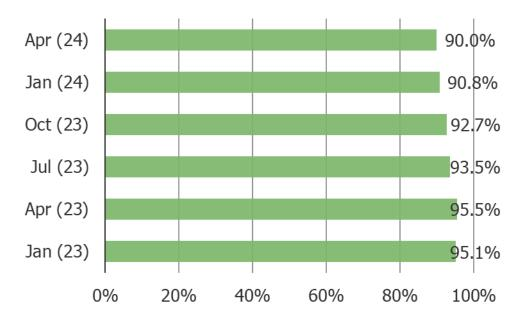
APPENDIX - AMZN <> TEMU

DO YOU EVER USE OR VISIT AMAZON (EITHER THE WEBSITE ON YOUR COMPUTER OR THE APPLICATION ON YOUR MOBILE DEVICE)?

Posed to all respondents.

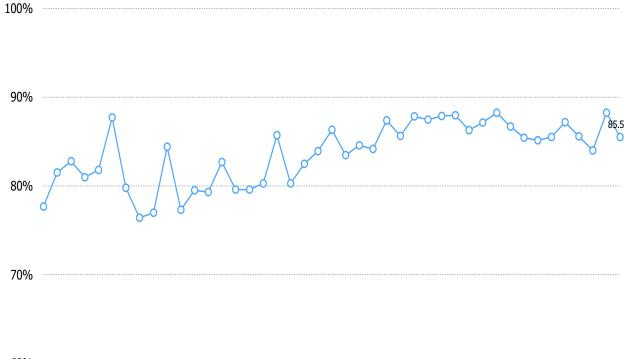


Posed to respondents who shop Temu regularly or occasionally...



AMAZON USERS – HAVE YOU PURCHASED AN ITEM FROM AMAZON DURING THE PAST THREE MONTHS?

Posed to Amazon users



Oct (13)

Apr (14)

Apr (14)

Oct (14)

Oct (14)

Oct (14)

Oct (15)

Jul (15)

Jul (15)

Apr (15)

Apr (16)

Oct (16)

Jul (17)

Apr (18)

Apr (19)

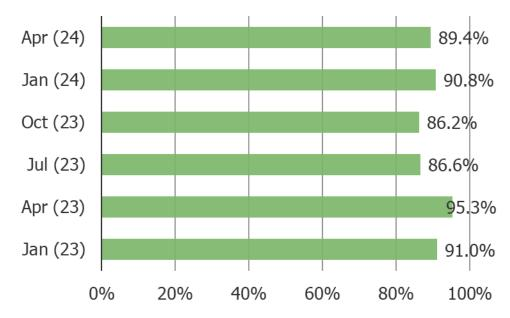
Jul (19)

Apr (19)

Apr (19)

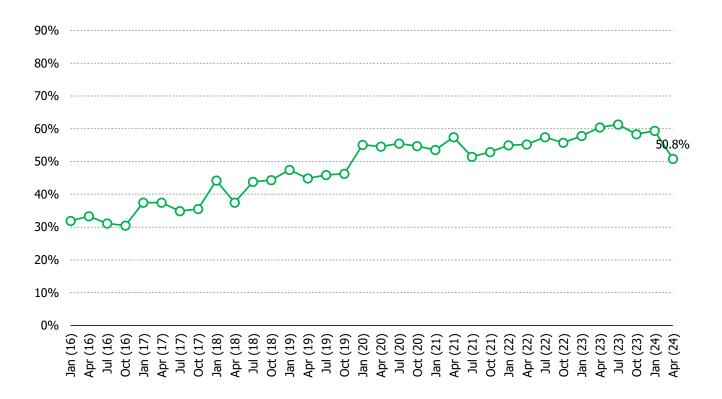
Jul (20)

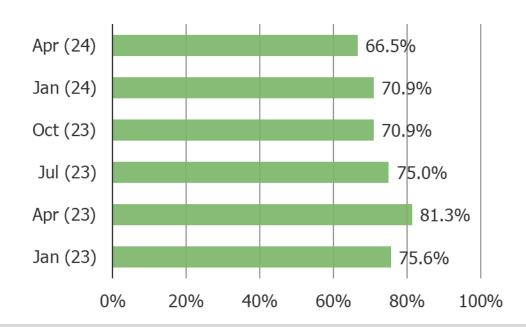
Apr (20)



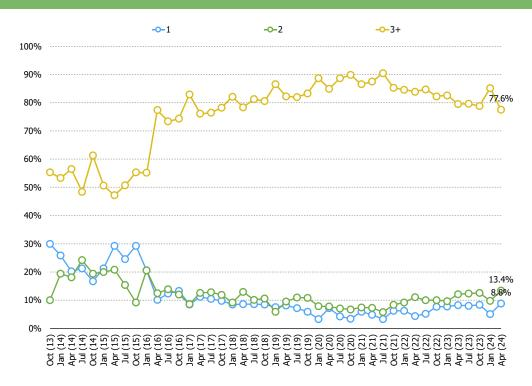
AMAZON USERS – HAVE YOU PURCHASED AN ITEM FROM THE AMAZON MOBILE APP IN THE PAST THREE MONTHS?

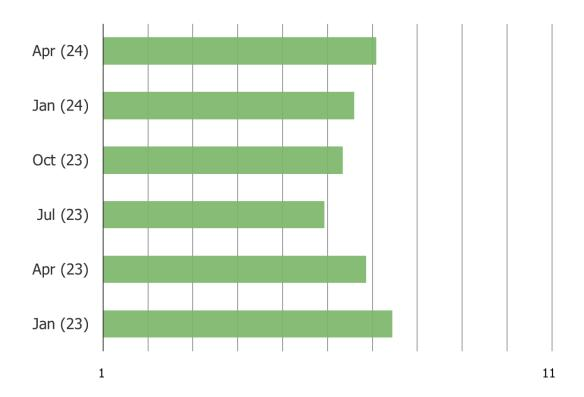
Posed to Amazon users



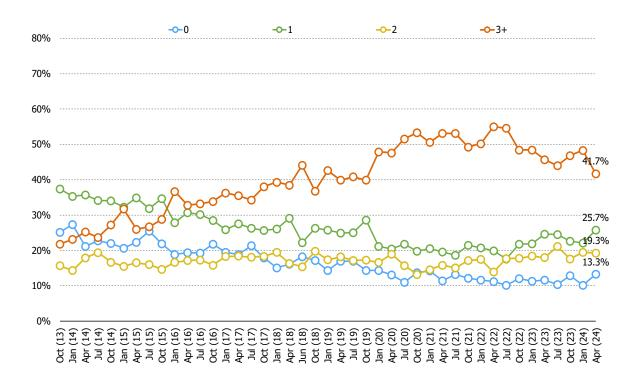


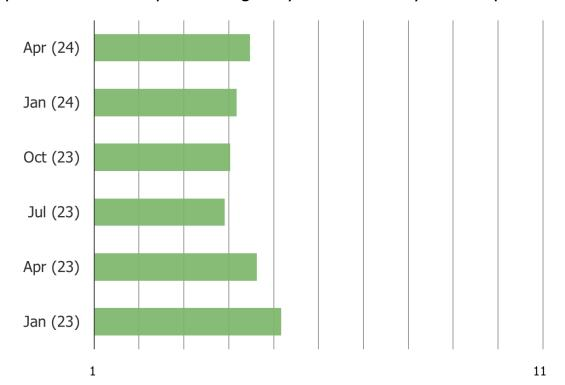
PURCHASED THROUGH AMAZON IN THE PAST THREE MONTHS – HOW MANY ITEMS HAVE YOU PURCHASED THROUGH AMAZON IN THE LAST THREE MONTHS?



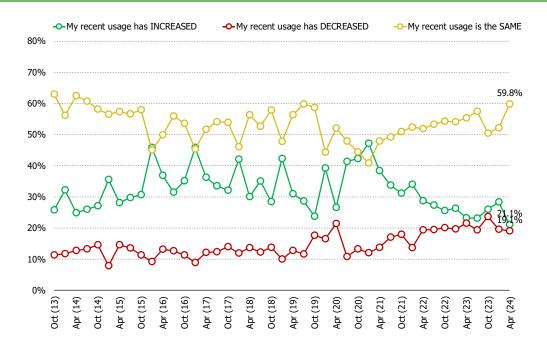


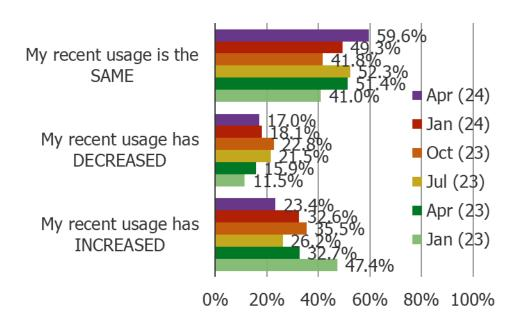
AMAZON USERS - ON AVERAGE, HOW MANY ITEMS DO YOU BUY THROUGH AMAZON A MONTH?



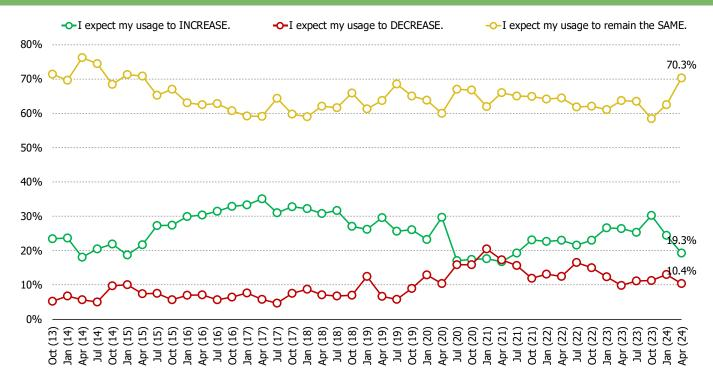


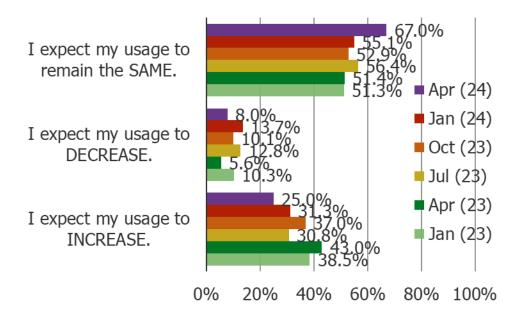
AMAZON USERS - RECENT USAGE



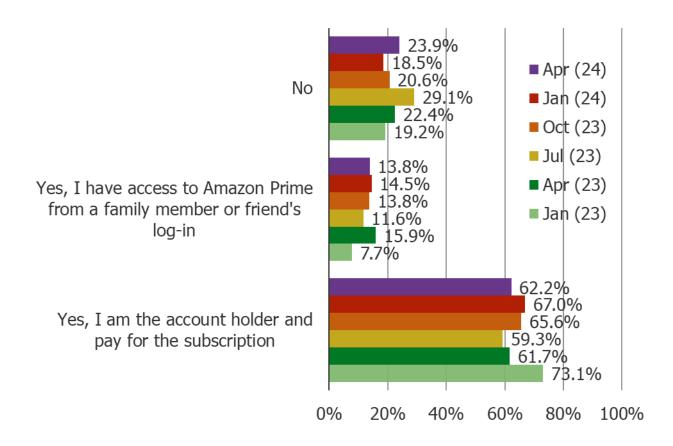


AMAZON USERS – EXPECTED USAGE





ARE YOU CURRENTLY A SUBSCRIBER OF AMAZON PRIME?



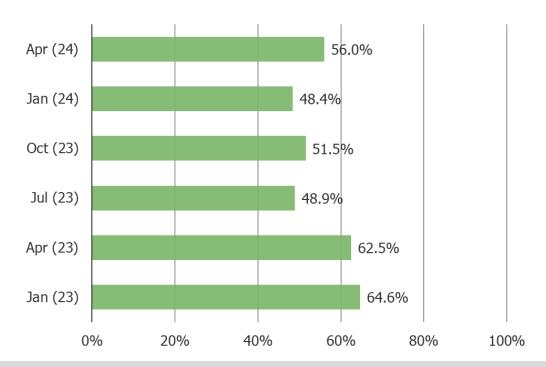
Temu

APPENDIX – ETSY <> TEMU

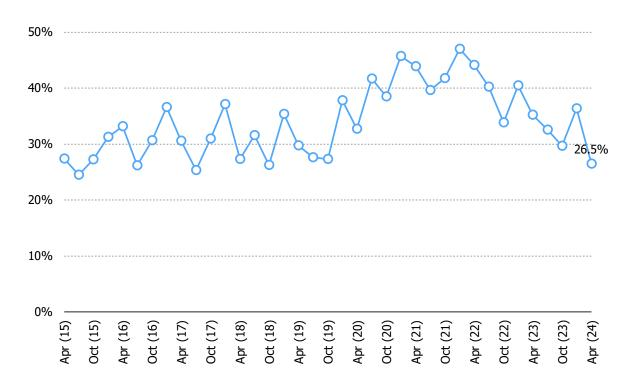
ALL RESPONDENTS – DO YOU EVER USE OR VISIT ETSY (EITHER THE WEBSITE ON YOUR COMPUTER OR THE APPLICATION ON YOUR MOBILE DEVICE)?

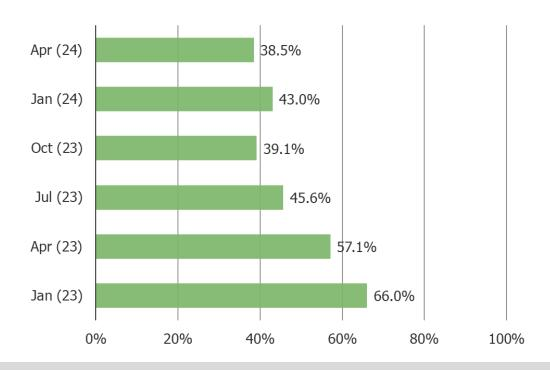


Posed to respondents who shop Temu regularly or occasionally...

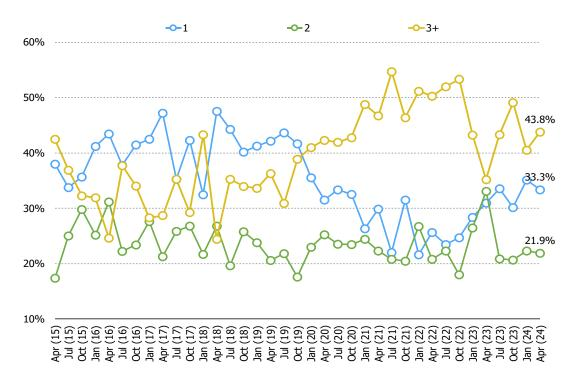


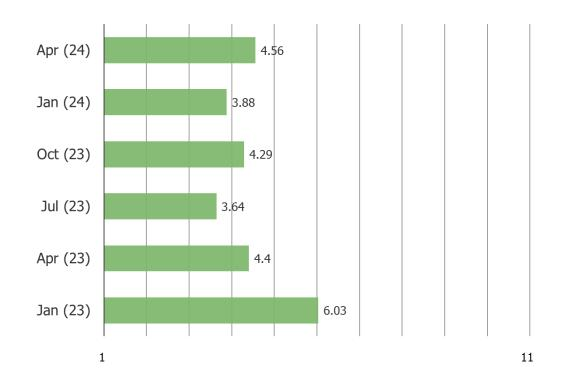
ETSY USERS – HAVE YOU PURCHASED AN ITEM FROM ETSY IN THE LAST THREE MONTHS?



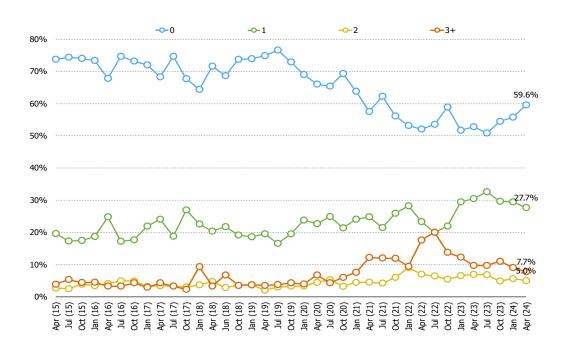


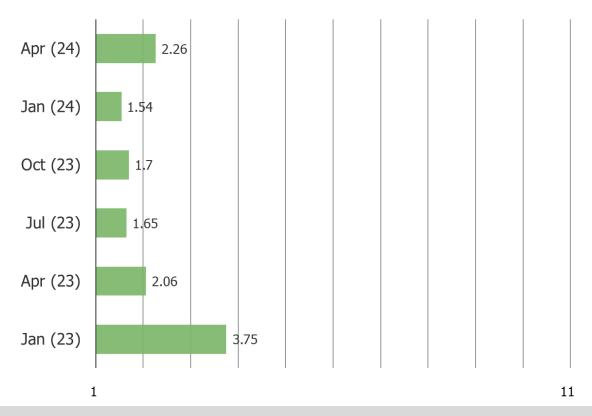
PURCHASED THROUGH ETSY IN PAST THREE MONTHS – HOW MANY ITEMS HAVE YOU PURCHASED THROUGH ETSY IN THE LAST THREE MONTHS?



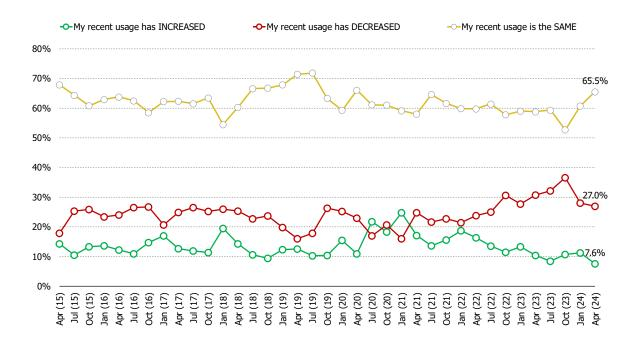


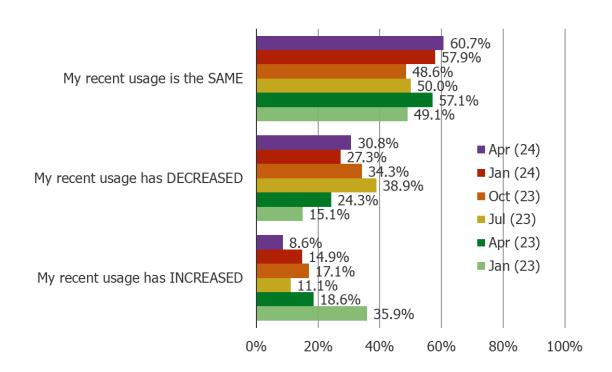
ETSY USERS - ON AVERAGE, HOW MANY ITEMS DO YOU BUY THROUGH ETSY PER MONTH



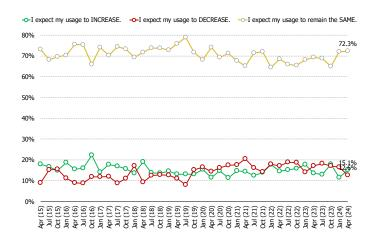


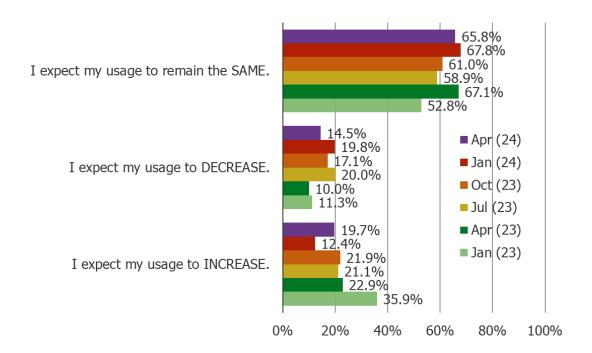
ETSY USERS - RECENT USAGE





ETSY USERS - EXPECTED USAGE

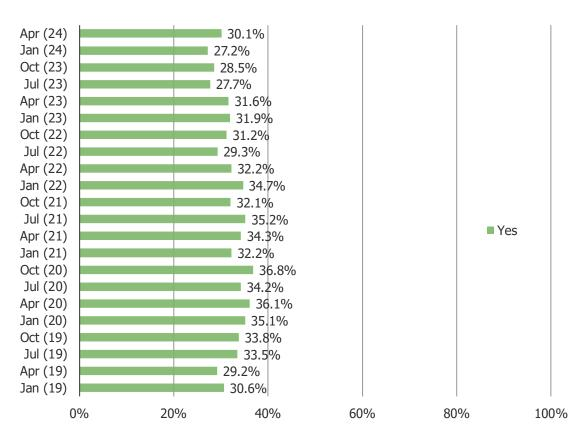




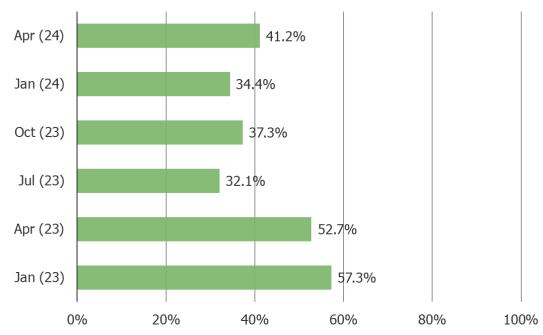
Temu

APPENDIX - WAYFAIR <> TEMU

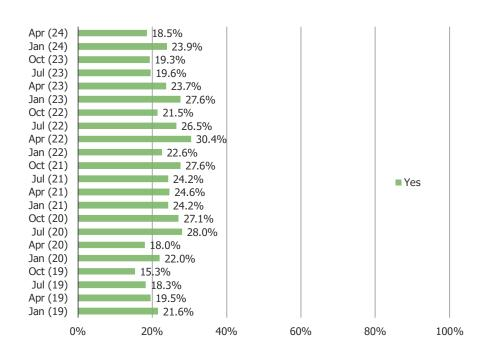
ALL RESPONDENTS - DO YOU EVER USE OR VISIT WAYFAIR?

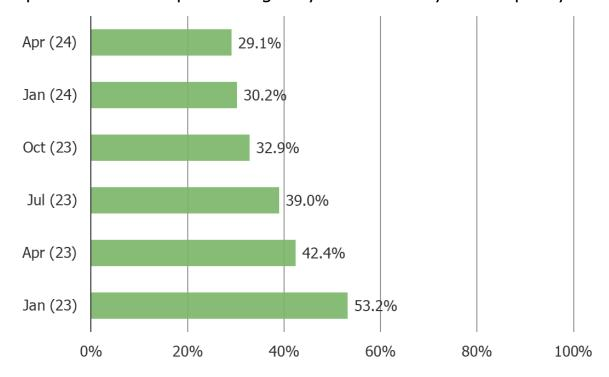


Posed to respondents who shop Temu regularly or occasionally...

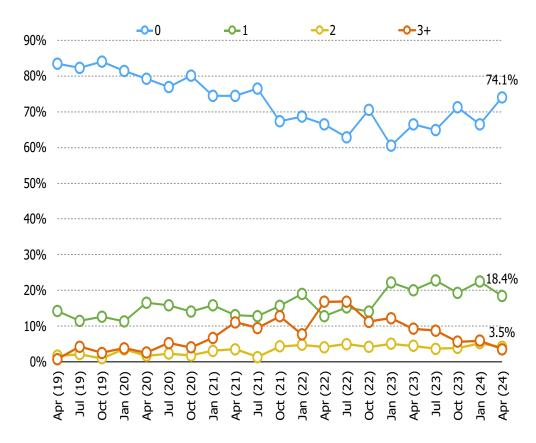


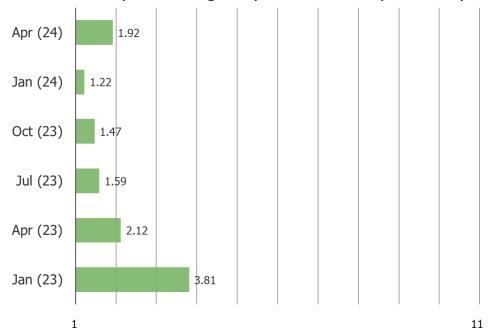
WAYFAIR USERS - HAVE YOU PURCHASED AN ITEM FROM WAYFAIR IN THE PAST THREE MONTHS?



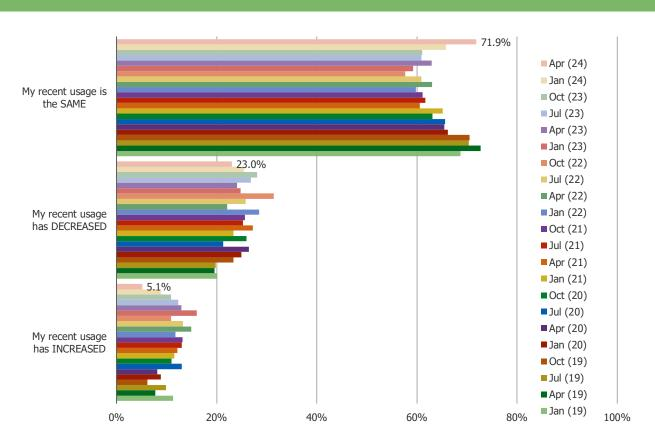


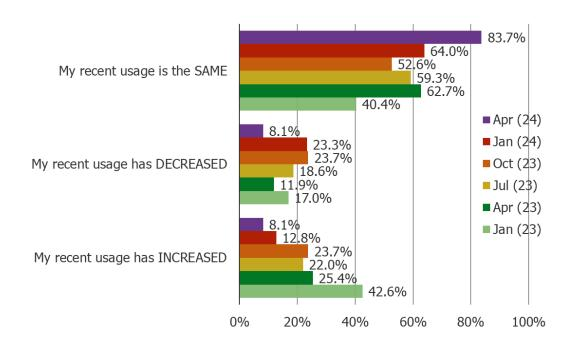
ON AVERAGE, HOW MANY ITEMS DO YOU PURCHASE FROM WAYFAIR PER MONTH?





WAYFAIR USERS - RECENT USAGE





WAYFAIR USERS - EXPECTED USAGE

